Bank of Japan

CPO BOX 203 TOKYO 100-8630, Japan TEL. +81-3-3279-1111

Research and Statistics Department

Tuesday, October 20, 2009

Rebasing the Corporate Services Price Index to the Base Year 2005

1. Introduction

The Corporate Services Price Index (CSPI) has been rebased, which means the index has been re-referenced from 2000 = 100 to 2005 = 100. The weighting structure of the index is updated to reflect recent information on the relative importance of service products and the businesses that supply them. Also, the coverage and price survey procedure have been reviewed and updated in order to improve the accuracy of the index. The revised data set is published on our website (click here).

2. Purpose and Application

The CSPI is an index compiled monthly to measure the changes in price of a range of service products provided by businesses to other businesses and to local and central government in Japan. The CSPI began to be developed in 1985.

The main purpose of the index is to provide timely and detailed information about the price developments of individual services. Also, the index helps one to capture the overall supply and demand conditions of service industries and provides useful information for monetary policy making. The indexes of lowest level within an index structure (e.g., Item) not only have a public role as deflators that transform nominal output values into real quantities, but have been used as useful references for the pricing of individual transactions.

3. Coverage

The CSPI covers service products that are provided by businesses to other businesses and to local and central government in Japan. Service products provided to individuals are beyond the scope of the CSPI. However, some service products (i.e., postal services, telecommunications services, etc.) provided not only to individuals but also to businesses are covered.

Coverage of the CSPI has been gradually expanded. Currently, the 2005 base CSPI is estimated to cover one half of all service transactions among businesses in

Japan. However, there are remaining important service products not covered in the 2005 base CSPI, for example financial intermediation, wholesale and retail trade, whose prices are difficult to survey reliably, and so efforts to increase the coverage are continuing.

4. Structure, Classification and Weights

The CSPI is composed of the basic grouping index and the reference index.

Basic grouping index

The basic grouping index (BGI) covers domestic and imported service products traded among businesses. The BGI is subdivided into 7 Major groups, 20 Groups, 49 Subgroups, and 137 Items. Item corresponds to the elementary aggregates. Weights assigned to each Item are based on the transaction values of service products during the base year 2005 within the "Total of intermediate sectors," "Gross domestic fixed capital formation," and "Consumption expenditures outside households" of the "Input-Output Tables (I-O Tables)," published by the Ministry of Internal Affairs and Communications. The BGI includes consumption tax, and transactions contracted in foreign currencies are converted into yen basis. As for the references, the BOJ publishes "All items (excluding International transportation)" and "Indexes of contract currency basis" which are compiled and released in the original currency basis.

Reference index

The reference indexes, which are not included in the BGI or in which adjustments are made to the BGI, are compiled and published to satisfy users' needs. These indexes include the "Corporate Services Price Index excluding Consumption Tax," "Lease rate," "Ocean freight transportation," and "International air freight transportation" in the Export CSPI. The structure, classification and weight of "Corporate Services Price Index excluding Consumption Tax" are identical to those of the BGI.

5. Criteria for the Selection of Subgroups and Items

Basic sectors in the "I-O Table" whose transaction values for business and governments exceed 500 billion yen are in principle selected as Subgroups. Then, Item in each Subgroup is selected, if sufficient information for calculating index weights is available and Sample prices can be collected continuously with the quality of products being held at constant.

6. Price Survey Procedure for Sample Prices

Surveyed prices and product information, which are referred to as Sample prices, are used to compile the Item indexes. At least three Sample prices from plural respondents are surveyed for each Item. In the middle of every month, respondents are requested to report prices of the previous month, specifically prices observed at the time of delivery to the customer. When the transactions are based on foreign currencies, reported prices are converted into their yen equivalents using the monthly average spot exchange rate.

Two important principles for the survey of Sample prices are i) to collect actual transaction prices reflecting the market conditions and ii) to control the quality of product, contract terms and transaction partners so that the changes in reported prices accurately reflect pure price changes. The standard price survey method satisfies these principles when there are many producers and their service products are fairly homogeneous. However, there exist many service products for which prices are discriminated. In addition, some custom-made products are not traded repeatedly. For these service products, alternative price survey methods are applied.

(a) Unit value method

Average prices, i.e., the total value of transactions divided by the total quantity of transactions for the group of some products, are surveyed, if the averaging does not significantly compromise the principles stated above.

(b) Model pricing method

The model pricing method is used to survey the prices of service products with price discrimination and custom-made service products which are not traded repeatedly. For products with price discrimination, buyers are assumed to be offered different price menus depending on their types, and the weighted average of the set of lowest prices by type of buyer is surveyed. For custom-made products which are not traded repeatedly, normalized service products in terms of quality, contract conditions and transaction partners are assumed and the prices of such products are surveyed.

(c) Pricing based on working time method

The prices of services per unit of labor input are surveyed in the case where the quality of the product is proportional to the quantity of labor input.

(d) Percentage fee method

Where surveyed prices take the form of commission rates such as financial services or leasing services, the gross growth rate of the prices of products, defined as the multiple of gross growth rate of commission rates and gross growth rate of some appropriate price indexes which are called inflators, are surveyed.

(e) List price method

List prices, such as standard prices or recommended prices with fixed services or contract conditions, are surveyed, if such prices can be regarded to reflect actual transaction prices in the market.

Treatment of missing prices

Missing prices may occur if no price report has been received or if no contract is made for the sample product within the month. In these cases, the prices of the previous month are simply imputed. When the prices are contracted in foreign currencies, the prices of the previous month in their original currencies are used and converted into a yen basis, which therefore reflect the exchange rate movement from the previous month.

When contract terms last for several months, and when the formal and final transaction prices are determined after the contract has been fulfilled, the index is tentatively composed using "pre-transaction prices" i.e., the interim prices used for the actual transactions, "expected prices" or latest final transaction prices.

The missing prices, except the case where no contract is made, are revised later on.

Adoption of prices from external statistics and databases

For some Items such as "Marine freight transportation," "Civil engineering and architectural services" and "International passenger transportation," the prices collected from external statistics and databases which are reliably accurate are adopted as Sample prices.

Replacement of Sample prices and quality adjustment method

The Sample prices should be replaced without delay in cases where: (1) they lose their representativeness in the market; (2) there is a change in contract terms; (3) it is necessary to replace the respondent. When replacing a Sample price, one of the five quality adjustment methods stated below is applied in order to ensure that the changes in reported price reflect pure price changes.

Direct comparison	The reported price differences between the old and the new products are reflecting pure price changes.
Unit price comparison	The quality of products is assumed to be proportional to the quantity of products, and prices are measured per unit of size, weight, or number.
Overlapping	The price differences between the old and the new products are assumed to represent pure quality differences when both services are available simultaneously during a certain period of time and when the relative prices of the two products are stable.
Production cost	The changes in production costs are assumed to reflect quality differences. In this method, the data which contains information on the difference in production cost of the old and the new products are asked to be reported to make appropriate quality adjustments.
Hedonic regression	The functional relationships between the characteristics of the products and prices of products are specified by estimating the Hedonic regression. The estimated relationship is used to model the hypothetical price for new products and the difference between the old price and the hypothetical price is regarded to represent pure price changes.

7. Index Formula

The index formula is the fixed-weight Laspeyres formula. The prices of each service are converted into index values at every period and a weighted arithmetic mean based on the fixed value-based weights for the base year is adopted for the index calculation:

$$P_{0,t}^{L} = \frac{\sum p_{t,i} q_{0,i}}{\sum p_{0,i} q_{0,i}} = \sum \frac{p_{t,i}}{p_{0,i}} w_{0,i}$$

Fixed-weight Laspeyres formula:

- $P_{0,t}^{L}$: price index in period *t* relative to base period 0, compiled using the fixed-weight Laspeyres formula
- $p_{t,i}$: price of service *i* in period *t*
- $p_{0,i}$: price of service *i* in base period 0
- $w_{0,i}$: value-based weight of service *i* relative to the total value of services, fixed in base period 0
- $q_{0,i}$: quantity of service *i* in base period 0

The index for Item, which is the lowest level within an index structure, is compiled by the weighted arithmetic mean of the relative Sample price index, i.e., the ratio of the current period price to the base period price, using relative weight within the Item. Similarly, the index of upper classification levels (Subgroup, Group, Major group, All items) is compiled, like the Item index, using Laspeyres formula and appropriate relative weight.

8. Publication

In principle, the preliminary figures are released at 8:50 a.m. on the eighteenth working day of the month following the survey month. The release date may be brought forward a few working days, when the number of working days in the month is limited. The revised figures are released in line with the next month's preliminary figure indexes; revised data are marked with the symbol "r".

In some cases the number of Sample prices for a certain Item becomes less than three or the number of respondents becomes less than two. In such cases, unless approval is obtained before the release from the respondents, the index for that Item and for other corresponding Items in the same Subgroup will not be released and will be marked with the symbol "x" in order to protect the individual price information of these respondents.

Some figures are revised in order to incorporate late reports and corrections from respondents. The released indexes are periodically revised twice a year, in March and September, along with the release of the preliminary figures for the February and August indexes. When contract terms last for several months, and when prices are determined after the contract has been fulfilled, the final prices are not determined. The missing prices are replaced with the final prices upon making the periodic revisions.

Specifically, indexes for "Cellular phone services and PHS services," "Custom software," "Certified public accountant services" and "Architectural design services" are susceptible to such revisions since the improved price survey method for such indexes requires data that are only available at low frequencies. Periodic revisions cover, in principle, the most recent 18 months of data. In addition to the periodic revisions, occasional revisions are conducted when a change in the figures that has a non-negligible impact on the overall index is revealed after the release; the figures are then revised as soon as possible.

9. The 2005 Base Linked Indexes

The 2005 Base Linked Index offers a retroactively compiled time-series of

indexes for all levels of aggregation in the BGI, going back as far as January 1985. Linked indexes are calculated for each index series on a monthly basis, using the following formula:

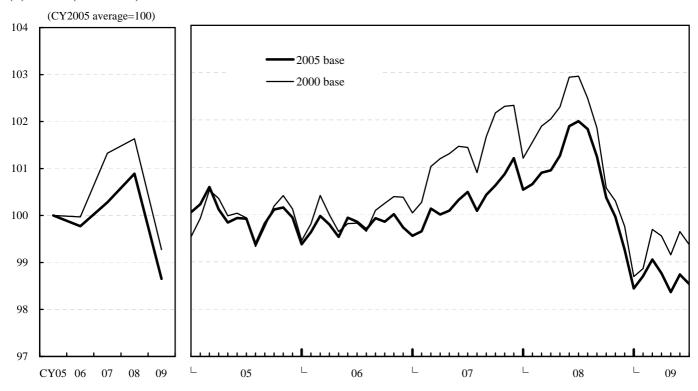
2005 base linked index = 2000 base index \times (annual average index in 2005 on the 2005 base [100]) / (annual average index in 2005 on the 2000 base).

Note that in applying the link formula, the structure and classification of Items are rearranged to conform with the BGI used in the 2005 base index. Items selected and their weights, however, remain as in their original base indexes.

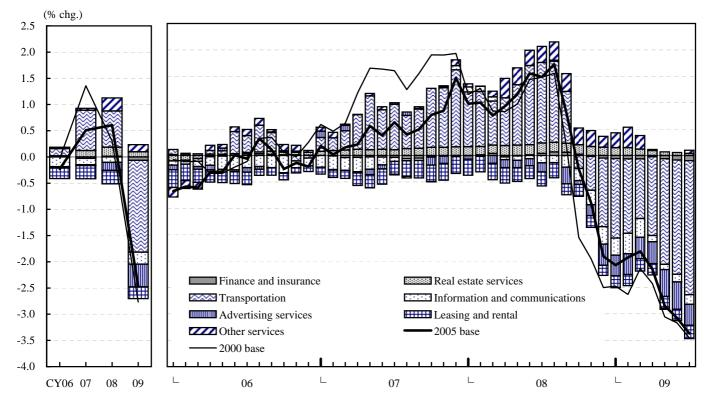
See the attached Charts for the differences in the latest 2005 base CSPI and the CSPIs with the past base year.

The 2000 and 2005 base CSPIs (1)

(1) Index (All items)^{1,2}



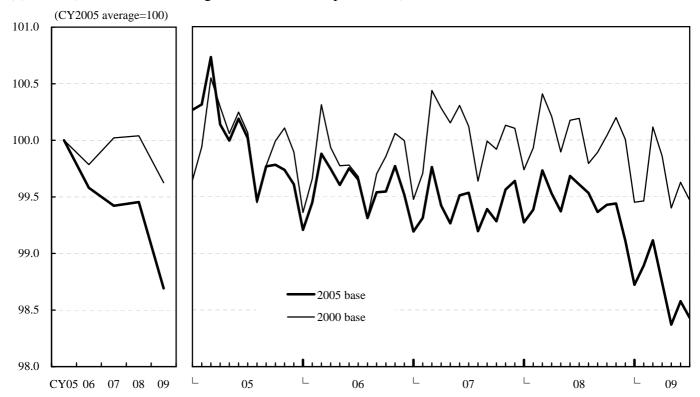
(2) Yearly changes by Major group (All items)³



Notes:1. The 2000 base index is arithmetically rebased to CY2005 average=100.

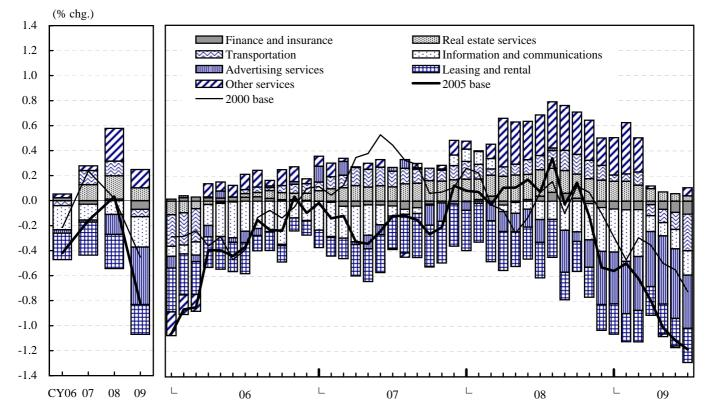
- 2. Indexes for CY2009 are those of January-July averages.
- 3. Yearly changes for CY 2009 are calculated from the indexes of January-July 2009 averages and those of January-July 2008 averages.

The 2000 and 2005 base CSPIs (2)



(1) Index (All items <excluding International trasnportation>)^{1,2}

(2) Yearly changes by Major group (All items $\langle excluding International transportation \rangle$ ³



Changes in Items (1)

1. Comparison in the number of Items between the 2005 base CSPI and the 2000 base CSPI

			Cha	nges	
2005 base	2000 base	Total	Newly selected	Divided	Combined
137	110	27	15	13	-1

2. Changes in the number of CSPI category components

	1985 base	1990 base	1995 base	2000 base	2005 base
Major group	7	8	8	8	7
Group	15	17	17	17	20
Subgroup	29	32	39	40	49
Item	74	89	102	110	137

3. Changes in Items

(1) Newly selected Items

	2005 base	
Major group	Item	Weights
Finance and insurance	ATM interchange fees	1.3
Transportation	Coastal and inland water passenger transportation	0.4
	Internet based services	6.7
	Newspapers	4.4
Information and communications	Book publishing	6.7
communications	Monthly magazine publishing	4.1
	Weekly magazine publishing	1.2
Advertising services	Free newspaper and magazine advertising	4.1
Leasing and rental	Event equipment rental	2.7
	Domestic waste disposal	6.8
	Civil engineering design services	13.6
Other services	Employee training and development services	3.4
Other services	Plant engineering	19.7
	Telemarketing	2.8
	Hotels	17.7
	Total	95.6

Note: Weights are expressed as one-thousandths of the total value of transactions for the index.

Changes in Items (2)

3. Changes in Items (cont'd)

(2) Divided Items

	2005 base		2000 base	
Major group	Item	Weights	Item	Weights
Finance and insurance	Credit guarantee	3.9	Credit guarantee and related	5.1
i manee and mouranee	Credit card interchange fees	2.2	services	5.1
	International air passenger transportation (Arrival region: North America)	0.9		
	International air passenger transportation (Arrival region: Europe)	1.8	International air passenger transportation	5.0
	International air passenger transportation (Arrival region: Asia and Oceania)	2.6		
Transportation	RORO ships	1.4		
	Coastal and inland water freighters (except RORO ships)	1.2	Coastal and inland waterway freighter	3.
	Special mail services	1.3		
	International mail services	0.6	Other postal services	3.6
	Internet connection services	5.3	Fixed data transmission	5.8
information and communications	WAN (Wide Area Network) services	3.2	services	5.
	Public broadcasting	0.8		2.1
	Private broadcasting	1.0	Broadcasting services	
	Cable broadcasting	1.1		
Leasing and rental	Construction machinery and equipment rental	4.2	Rental of machinery for civil	9.9
8	Temporary material rental	3.1	engineering and construction	
	Periodic and regular motor vehicle inspection & general maintenance	21.0	Motor vehicle repair and	33.4
	Motor vehicle maintenance (accident repair)	5.6	maintenance	55.
	Electric & electronic product repair and maintenance	17.5	Machinery repair and	
Other services	Machinery repair and maintenance (except Electric & electronic products)	28.1	maintenance	57.2
Suici services	Clerical support supply services	14.5	Temporary employment agency	
	Help supply services (except Clerical support)	13.5	services	15.
	Security services (except Alarm monitoring services)	10.3	Security services	18.
	Alarm monitoring services	3.7	Security services	18.
	Tota	148.8	Total	160.

(3) Combined Item

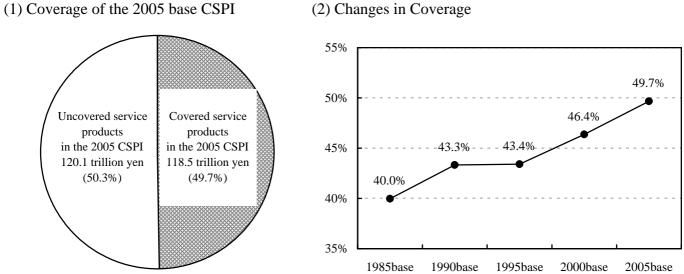
	2005 base		2000 base	
Major group	Item	Weights	Item	Weights
Information and			Cellular phone services	20.9
communications	Cellular phone services and PHS services		PHS (Personal Handyphone System) services	0.6

(4) Expanded Item

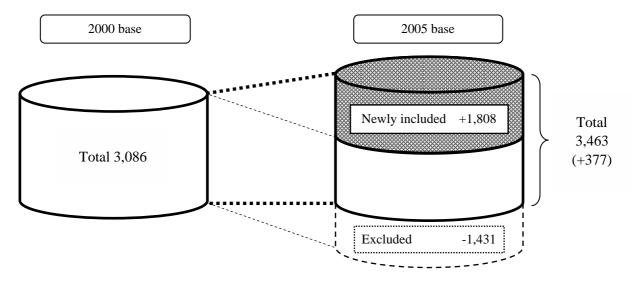
	2005 base		2000 base	
Major group	Item	Weights	Item	Weights
Information and communications	Market research and public opinion polling	2.9	Market research	4.4

(Chart 5)

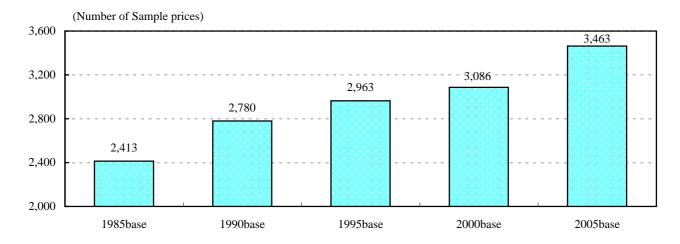
Coverage and Number of Sample prices



(3) Comparison in the number of Sample prices between the 2005 base and the 2000 base



(4) Changes in the number of Sample prices



Note: The number of Sample prices for the 2000 base and the 2005 base includes those in "Reference indexes."

Weights

	Major group	10051	1990 base	10051	2000.1	2005 1	
ΙΓ	Group / Subgroup	1985 base	1990 base	1995 base	2000 base	2005 base	2005-2000
	Finance and insurance	62.7	51.9	73.3	50.4	59.1	+8.7
	Financial services	30.3	19.2	49.4	37.3	42.7	+5.4
	Insurance services	32.4	32.7	23.9	13.1	16.4	+3.3
	Real estate services	136.5	107.1	96.1	72.8	66.1	-6.7
	Transportation	314.6	257.7	245.3	207.5	210.3	+2.8
	Passenger transportation	78.3	85.1	55.0	45.3	43.8	-1.5
	Overland freight transportation	100.6	70.8	85.9	65.5	72.3	+6.8
	Marine freight transportation	65.5	43.3	40.9	44.4	47.9	+3.5
	Air freight transportation	4.6	4.4	4.3	4.7	5.1	+0.4
	Warehousing and other transportation services	49.1	40.7	44.2	33.4	30.8	-2.6
	Postal services	16.5	13.4	15.0	14.2	10.4	-3.8
	Information and communications	128.2	120.3	123.2	188.2	216.5	+28.3
	Communications services	55.3	45.7	53.1	80.0	61.2	-18.8
	Broadcasting services	—		1.1	2.1	2.9	+0.8
	Information services	72.9	74.6	69.0	106.1	129.3	+23.2
	Internet based services	—				6.7	+6.7
	Newspapers and publishing	—				16.4	+16.4
-	Advertising services	63.6	60.5	64.8	74.9	68.5	-6.4
	Leasing and rental	101.1	133.6	90.4	93.0	84.6	-8.4
	Other services	193.3	268.9	306.9	313.2	294.9	-18.3
	Sewage disposal	4.1	3.9	6.3	7.3	6.6	-0.7
	Waste disposal	20.2	14.9	19.2	18.8	18.8	0.0
	Motor vehicle repair and maintenance	—	34.7	44.8	33.4	26.6	-6.8
	Machinery repair and maintenance	_	66.7	64.7	57.7	45.6	-12.1
	Legal and accounting services	35.9	26.7	23.6	25.2	25.9	+0.7
	Civil engineering and architectural services	64.3	59.3	54.6	40.4	42.2	+1.8
	Other professional services			31.8	43.9	5.2	-38.7
	Training and development services	_	—	—	—	3.4	+3.4
	Building maintenance	52.2	33.1	27.2	40.4	30.6	-9.8
	Temporary employment agency services		13.2	11.0	15.5	28.0	+12.5
	Security services	16.6	16.4	14.9	18.4	14.0	-4.4
	Plant engineering		-	-	-	19.7	+19.7
	Telemarketing		-		-	2.8	+2.8
	Hotels		-		_	17.7	+17.7
	Laundry services	—		8.8	12.2	7.8	-4.4

Note: Weights prior to the 2000 base index are recalculated based on the classification of the 2005 base index.

	r group Group			Weig	ghts
		ubgro	vup Item	2005 base	2000 base
ems	1			1000.0	1000
Finan	nce and ins	uranc	e	59.1	50
	Financia	l serv	ices	42.7	37
	F	inanc	ial services	42.7	37
			Domestic money transmission and receipt	5.0	8
			International money transmission and receipt	0.8	1
			Account services	4.1	4
			Securities brokerage services	9.3	8
			Underwriting services	3.1	2
			Securities selling services	8.4	2
			Securities issuance, transfer and related services	3.7	3
			Financial agency services	0.6	1
			Safe deposit box services	0.3	(
			Credit guarantee	3.9	5
			Credit card interchange fees	2.2	
			ATM interchange fees	1.3	
	Insuranc			16.4	13
	P		ty and casualty insurance services	16.4	13
1			Fire insurance	2.7	3
1			Voluntary motor vehicle insurance	10.5	7
1			Compulsory motor vehicle insurance	2.1	2
Dar 1			Marine and other transportation insurance services	1.1	
Real 6	estate serv		atal	66.1	72
1	Real esta			66.1	72
1			space rental	48.0	51
1			Office space rental (Tokyo area)	32.8	27
			Office space rental (Nagoya area) Office space rental (Osaka area)	2.1	4
			Office space rental (Osaka area)	8.0	11
			space rental	18.1	21
		uner s	Sales space rental		12
			Hotel rental	10.6	12
			Parking space rental	6.8	7
Trans	sportation		I arking space rentai	210.3	207
mans	·	er frar	asportation	43.8	45
			ad passenger transportation	18.9	
		i i	Shinkansen bullet train	7.3	7
			Railroad passenger transportation (except Shinkansen bullet train)	11.6	12
	R		bassenger transportation		11
		wau f		10.8	
	ΙĽ		Route bus	10.8	2
			Chartered bus		
				2.0	1
			Chartered bus Hired car and taxi	2.0 1.2 7.6	1
		Vater	Chartered bus Hired car and taxi passenger transportation	2.0 1.2 7.6 0.4	1
	W	Vater	Chartered bus Hired car and taxi passenger transportation Coastal and inland water passenger transportation	2.0 1.2 7.6 0.4 0.4	1
	W	Vater	Chartered bus Hired car and taxi passenger transportation Coastal and inland water passenger transportation tional air passenger transportation	2.0 1.2 7.6 0.4	1
	W	Vater	Chartered bus Hired car and taxi passenger transportation Coastal and inland water passenger transportation	2.0 1.2 7.6 0.4 0.4 5.3	1
	W	Vater	Chartered bus Hired car and taxi passenger transportation Coastal and inland water passenger transportation tional air passenger transportation International air passenger transportation (Arrival region: North America)	2.0 1.2 7.6 0.4 0.4 5.3 0.9	1
	W	Vater	Chartered bus Hired car and taxi passenger transportation Coastal and inland water passenger transportation tional air passenger transportation International air passenger transportation (Arrival region: North America) International air passenger transportation (Arrival region: Europe)	2.0 1.2 7.6 0.4 0.4 5.3 0.9 1.8	1 7 5 5
	W	Vater nterna	Chartered bus Hired car and taxi passenger transportation Coastal and inland water passenger transportation tional air passenger transportation International air passenger transportation (Arrival region: North America) International air passenger transportation (Arrival region: Europe) International air passenger transportation (Arrival region: Asia and Oceania)	2.0 1.2 7.6 0.4 0.4 5.3 0.9 1.8 2.6	1 7 5 5 5
	W	Vater nterna Domes	Chartered bus Hired car and taxi passenger transportation Coastal and inland water passenger transportation tional air passenger transportation (Arrival region: North America) International air passenger transportation (Arrival region: Europe) International air passenger transportation (Arrival region: Asia and Oceania) stic air passenger transportation	2.0 1.2 7.6 0.4 0.4 5.3 0.9 1.8 2.6 8.4	1 5 5 5 5 5 5 5 5 5 5 5 5 5 5 5 5 5 5 5
	W Ir D Overland	Vater nterna Domes	Chartered bus Hired car and taxi passenger transportation Coastal and inland water passenger transportation tional air passenger transportation (Arrival region: North America) International air passenger transportation (Arrival region: Europe) International air passenger transportation (Arrival region: Asia and Oceania) stic air passenger transportation Domestic air passenger transportation	2.0 1.2 7.6 0.4 0.4 5.3 0.9 0.9 1.8 2.6 8.4 8.4	1 7 5 5 5 5 5 5 5 5 5 5 5 5 5 5 5 5 5 5
	W Ir D Overland	Vater nterna Domes d freig	Chartered bus Hired car and taxi passenger transportation Coastal and inland water passenger transportation tional air passenger transportation (Arrival region: North America) International air passenger transportation (Arrival region: Europe) International air passenger transportation (Arrival region: Asia and Oceania) tic air passenger transportation tic air passenger transportation Domestic air passenger transportation	2.0 1.2 7.6 0.4 5.3 0.9 1.8 2.6 8.4 8.4 8.4 72.3	1 7 5 5 5 5 5 5 5 5 5 5 5 5 5 5 5 5 5 5
	W Ir D Overlanc R	Vater nterna Domes d freig ailroa	Chartered bus Hired car and taxi passenger transportation Coastal and inland water passenger transportation tional air passenger transportation (Arrival region: North America) International air passenger transportation (Arrival region: Europe) International air passenger transportation (Arrival region: Asia and Oceania) tic air passenger transportation Domestic air passenger transportation Domestic air passenger transportation ght transportation ad freight transportation	2.0 1.2 7.6 0.4 5.3 0.9 1.8 2.6 8.4 8.4 8.4 72.3 0.9	1 7 5 5 5 5 5 5 5 5 5 5 5 5 5 5 5 5 5 5
	W Ir D Overlanc R	Vater nterna Domes d freią ailroa	Chartered bus Hired car and taxi passenger transportation Coastal and inland water passenger transportation tional air passenger transportation International air passenger transportation (Arrival region: North America) International air passenger transportation (Arrival region: Europe) International air passenger transportation (Arrival region: Europe) International air passenger transportation (Arrival region: Asia and Oceania) tic air passenger transportation Domestic air passenger transportation ght transportation ad freight transportation Railroad freight transportation	2.0 1.2 7.6 0.4 5.3 0.9 1.8 2.6 8.4 8.4 8.4 72.3 0.9 0.9 0.9	1 7 5 5 5 5 5 5 5 5 5 5 5 5 5 5 5 5 5 5
	W Ir D Overlanc R	Vater nterna Oomes d freişi ailroa	Chartered bus Hired car and taxi passenger transportation Coastal and inland water passenger transportation tional air passenger transportation (Arrival region: North America) International air passenger transportation (Arrival region: Europe) International air passenger transportation (Arrival region: Europe) International air passenger transportation (Arrival region: Asia and Oceania) stic air passenger transportation Domestic air passenger transportation ght transportation ad freight transportation Railroad freight transportation	2.0 1.2 7.6 0.4 0.4 5.3 0.9 1.8 2.6 8.4 8.4 72.3 0.9 0.9 0.9 0.9 71.4	
	W Ir D Overlanc R	Vater nterna Domes d freig ailroz	Chartered bus Hired car and taxi passenger transportation Coastal and inland water passenger transportation tional air passenger transportation (Arrival region: North America) International air passenger transportation (Arrival region: Europe) International air passenger transportation (Arrival region: Europe) International air passenger transportation (Arrival region: Asia and Oceania) stic air passenger transportation Domestic air passenger transportation ght transportation da freight transportation Railroad freight transportation Less-than-truckload freight	2.0 1.2 7.6 0.4 0.4 5.3 0.9 1.8 2.6 8.4 8.4 72.3 0.9 0.9 1.8 7.4 13.8	
	W Ir D Overlanc R	Vater nterna Domes d freig tailroa toad f	Chartered bus Hired car and taxi passenger transportation Coastal and inland water passenger transportation tional air passenger transportation (Arrival region: North America) International air passenger transportation (Arrival region: Europe) International air passenger transportation (Arrival region: Europe) International air passenger transportation (Arrival region: Asia and Oceania) stic air passenger transportation Domestic air passenger transportation ght transportation d freight transportation Railroad freight transportation transportation Less-than-truckload freight Door-to-door parcel delivery	2.0 1.2 7.6 0.4 0.4 5.3 0.9 1.8 2.6 8.4 8.4 72.3 0.9 0.9 1.8 2.6 8.4 8.4 72.3 0.9 0.9 1.8 7.6 1.2 7.6 7.6 7.6 7.6 7.6 7.6 7.6 7.6	
	W Ir D Overlanc R	Vater nterna d freiş ailroa coad f	Chartered bus Hired car and taxi passenger transportation Coastal and inland water passenger transportation titonal air passenger transportation (Arrival region: North America) International air passenger transportation (Arrival region: Europe) International air passenger transportation (Arrival region: Europe) International air passenger transportation (Arrival region: Asia and Oceania) stic air passenger transportation Domestic air passenger transportation ght transportation d freight transportation Railroad freight transportation tess-than-truckload freight Door-to-door parcel delivery Drops off deliveries in postboxes	2.0 1.2 7.6 0.4 0.4 5.3 0.9 1.8 2.6 8.4 8.4 72.3 0.9 0.9 1.8 2.6 8.4 1.2 72.3 0.9 0.9 1.8 1.8 1.2 1.2 1.2 1.2 1.2 1.2 1.2 1.2	
	Overland R	Vater nterna d freig ailroa	Chartered bus Hired car and taxi passenger transportation Coastal and inland water passenger transportation tional air passenger transportation (Arrival region: North America) International air passenger transportation (Arrival region: Europe) International air passenger transportation (Arrival region: Asia and Oceania) tic air passenger transportation (Arrival region: Asia and Oceania) tic air passenger transportation Domestic air passenger transportation ght transportation d freight transportation Railroad freight transportation reight transportation Less-than-truckload freight Door-to-door parcel delivery Drops off deliveries in postboxes Truckload freight	2.0 1.2 7.6 0.4 0.4 5.3 0.9 1.8 2.6 8.4 72.3 0.9 0.9 0.9 0.9 0.9 0.9 0.9 0.9	1 77 5 5 5 5 5 5 5 5 5 5 5 5 5 5 5 5 5 5
	Overland R Marine f	Vater nterna Oomes d freig aailroo Goad f	Chartered bus Hired car and taxi passenger transportation Coastal and inland water passenger transportation tional air passenger transportation (Arrival region: North America) International air passenger transportation (Arrival region: Europe) International air passenger transportation (Arrival region: Asia and Oceania) tic air passenger transportation (Arrival region: Asia and Oceania) tic air passenger transportation Domestic air passenger transportation ght transportation Railroad freight transportation reight transportation Less-than-truckload freight Door-to-door parcel delivery Drops off deliveries in postboxes Truckload freight Freight by special truck	2.0 1.2 7.6 0.4 5.3 0.9 1.8 2.6 8.4 8.4 8.4 72.3 0.9 0.9 0.9 71.4 13.8 13.8 10.0 2.5 34.1 11.0	1 77 5 5 5 5 5 5 5 5 5 5 5 5 5 5 5 5 5 5
	Overland R Marine f	Vater nterna Oomes d freig aailroo coad f	Chartered bus Hired car and taxi passenger transportation Coastal and inland water passenger transportation tional air passenger transportation (Arrival region: North America) International air passenger transportation (Arrival region: Europe) International air passenger transportation (Arrival region: Asia and Oceania) tic air passenger transportation (Arrival region: Asia and Oceania) tic air passenger transportation Domestic air passenger transportation ght transportation ad freight transportation Railroad freight transportation reight transportation Less-than-truckload freight Door-to-door parcel delivery Drops off deliveries in postboxes Truckload freight Freight by special truck t transportation	2.0 1.2 7.6 0.4 0.4 5.3 0.9 1.8 2.6 8.4 8.4 72.3 0.9 0.9 0.9 0.9 71.4 13.8 10.0 2.5 34.1 11.0 47.9	
	Overland R Marine f	Vater nterna Oomes d freig aailroo coad f	Chartered bus Hired car and taxi passenger transportation Coastal and inland water passenger transportation tional air passenger transportation (Arrival region: North America) International air passenger transportation (Arrival region: Europe) International air passenger transportation (Arrival region: Asia and Oceania) tic air passenger transportation (Arrival region: Asia and Oceania) tic air passenger transportation Domestic air passenger transportation ght transportation ad freight transportation Railroad freight transportation reight transportation Less-than-truckload freight Doors of deliveries in postboxes Truckload freight Freight by special truck t transportation freight transportation	2.0 1.2 7.6 0.4 0.4 5.3 0.9 1.8 2.6 8.4 8.4 72.3 0.9 0.9 0.9 0.9 0.9 0.9 71.4 13.8 10.0 2.5 34.1 11.0 47.9 22.3	1 7 5 5 5 5 5 5 5 5 5 5 5 5 5 5 5 5 5 5
	Overland R Marine f	Vater nterna Oomes d freig aailroo coad f	Chartered bus Hired car and taxi passenger transportation Coastal and inland water passenger transportation tional air passenger transportation (Arrival region: North America) International air passenger transportation (Arrival region: Europe) International air passenger transportation (Arrival region: Asia and Oceania) tic air passenger transportation (Arrival region: Asia and Oceania) tic air passenger transportation (Arrival region: Asia and Oceania) tic air passenger transportation Domestic air passenger transportation ght transportation ad freight transportation Railroad freight transportation Reight transportation Less-than-truckload freight Door-to-door parcel delivery Drops off deliveries in postboxes Truckload freight Freight by special truck t transportation freight transportation	2.0 1.2 7.6 0.4 0.4 5.3 0.9 1.8 2.6 8.4 8.4 72.3 0.9 0.9 0.9 71.4 13.8 10.0 2.5 3.4.1 11.00 47.9 22.3 2.7	
	Overland R Marine f	Vater nterna d freig ailroa coad f	Chartered bus Hired car and taxi passenger transportation Coastal and inland water passenger transportation tional air passenger transportation (Arrival region: North America) International air passenger transportation (Arrival region: Europe) International air passenger transportation (Arrival region: Europe) International air passenger transportation (Arrival region: Asia and Oceania) tic air passenger transportation Domestic air passenger transportation Material transportation ad freight transportation Railroad freight transportation Railroad freight transportation Less-than-truckload freight Door-to-door parcel delivery Drops off deliveries in postboxes Truckload freight Freight by special truck t transportation freight transportation Cocan liners Ocean iners	2.0 1.2 7.6 0.4 0.4 5.3 0.9 1.8 2.6 8.4 8.4 72.3 0.9 0.9 0.9 71.4 13.8 10.0 2.5 34.1 11.0 47.9 22.3 2.7 11.2	1 2 5 5 5 5 5 5 5 5 5 5 5 5 5
	Overland R Marine f	Vater Interna Domes d freigh Coasta	Chartered bus Hired car and taxi passenger transportation Coastal and inland water passenger transportation tional air passenger transportation (Arrival region: North America) International air passenger transportation (Arrival region: Europe) International air passenger transportation (Arrival region: Europe) International air passenger transportation (Arrival region: Asia and Oceania) tic air passenger transportation Domestic air passenger transportation ght transportation ad freight transportation Railroad freight transportation Rest-than-truckload freight Door-to-door parcel delivery Drops off deliveries in postboxes Truckload freight Freight by special truck t transportation Ocean liners Ocean tramp steamers Ocean tamkers	2.0 1.2 7.6 0.4 0.4 5.3 0.9 1.8 2.6 8.4 8.4 72.3 0.9 0.9 0.9 0.9 71.4 13.8 10.0 2.5 34.1 11.0 47.9 22.3 2.7 11.2 8.4	
	Overland R Marine f	Vater Interna Domes d freigh Coasta	Chartered bus Hired car and taxi passenger transportation Coastal and inland water passenger transportation tional air passenger transportation (Arrival region: North America) International air passenger transportation (Arrival region: Europe) International air passenger transportation (Arrival region: Europe) International air passenger transportation (Arrival region: Asia and Oceania) tic air passenger transportation Domestic air passenger transportation Mt transportation d freight transportation Railroad freight transportation reight transportation Less-than-truckload freight Door-to-door parcel delivery Drops off deliveries in postboxes Truckload freight Freight by special truck t transportation Ocean liners Ocean tramp steamers Ocean tankers I and inland water freight transportation	2.0 1.2 7.6 0.4 0.4 5.3 0.9 1.8 2.6 8.4 8.4 72.3 0.9 0.9 0.9 0.9 0.9 0.9 0.9 0.9	
	Overland R Marine f	Vater Interna Domes d freigh Coasta	Chartered bus Hired car and taxi passenger transportation Coastal and inland water passenger transportation tional air passenger transportation (Arrival region: North America) International air passenger transportation (Arrival region: Europe) International air passenger transportation (Arrival region: Asia and Oceania) tic air passenger transportation (Arrival region: Asia and Oceania) tic air passenger transportation Domestic air passenger transportation ght transportation d freight transportation Railroad freight transportation reight transportation Less-than-truckload freight Door-to-door parcel delivery Drops off deliveries in postboxes Truckload freight Freight by special truck t transportation freight transportation Ocean liners Ocean tramp steamers Ocean tankers I and inland water freight transportation RORO ships Coastal and inland water freighters (except RORO ships)	2.0 1.2 7.6 0.4 0.4 5.3 0.9 1.8 2.6 8.4 8.4 72.3 0.9 0.9 0.9 0.9 0.9 71.4 13.8 10.0 2.5 34.1 11.0 47.9 22.3 2.7 1.2 8.4 5.2 1.4	1 77 5 5 5 5 5 5 5 5 5 5 5 5 5 6 5 6 5 6
	Overland R Marine f	Vater Interna Domes d freigh Coasta	Chartered bus Hired car and taxi passenger transportation Coastal and inland water passenger transportation International air passenger transportation (Arrival region: North America) International air passenger transportation (Arrival region: Sorth America) International air passenger transportation (Arrival region: Asia and Oceania) International air passenger transportation Domestic air passenger transportation ght transportation Mailroad freight transportation Railroad freight transportation Resi-than-truckload freight Door-to-door parcel delivery Dopos off deliveries in postboxes Truckload freight Freight by special truck t transportation freight transportation Ocean liners Ocean tramp steamers Ocean tankers 1 and inland water freight transportation RORO ships Coastal and inland water feries (motor vehicle carriers only)	2.0 1.2 7.6 0.4 0.4 5.3 0.9 1.8 2.6 8.4 8.4 72.3 0.9 0.9 0.9 0.9 0.9 0.9 71.4 13.8 10.0 2.5 34.1 11.0 47.9 22.3 2.7 11.2 8.4 5.2 1.1.2 8.4	$ \begin{array}{c} 1 \\ 7 \\ 7 \\ 7 \\ 7 \\ 7 \\ 7 \\ 7 \\ 7 \\ 7 \\ 7$
	Overlance R Marine f	Vater nterna d freig ailroc coad f	Chartered bus Hired car and taxi passenger transportation Coastal and inland water passenger transportation International air passenger transportation (Arrival region: North America) International air passenger transportation (Arrival region: North America) International air passenger transportation (Arrival region: Asia and Oceania) International air passenger transportation (Arrival region: Asia and Oceania) International air passenger transportation (Arrival region: Asia and Oceania) International air passenger transportation Domestic air passenger transportation Domestic air passenger transportation ght transportation ad freight transportation Railroad freight transportation Reailroad freight transportation reight transportation Less-than-truckload freight Door-to-door parcel delivery Drops off deliveries in postboxes Truckload freight Freight by special truck t transportation Cecan liners Ocean tamp steamers Ocean tamp steamers Ocean tankers 1 and inland water freight transportation RORO ships Coastal and inland water freighters (except RORO ships) Coastal and inland water freignes (motor vehicle carriers only) Coastal and inland water tankers	2.0 1.2 7.6 0.4 0.4 5.3 0.9 1.8 2.6 8.4 8.4 72.3 0.9 0.9 0.9 0.9 0.9 71.4 13.8 10.0 2.5 34.1 11.0 47.9 22.3 2.7 11.2 8.4 4.4 5.3 0.9 0.9 0.9 0.9 0.9 0.9 0.9 0.9	1 77 5 5 5 5 5 5 5 5 5 5 5 5 5 5 5 5 5 5
	Overlance R Marine f	Vater Interna d freigh Coasta Coasta	Chartered bus Hired car and taxi passenger transportation Coastal and inland water passenger transportation tional air passenger transportation (Arrival region: North America) International air passenger transportation (Arrival region: North America) International air passenger transportation (Arrival region: North America) International air passenger transportation (Arrival region: Asia and Oceania) tic air passenger transportation (Arrival region: Asia and Oceania) tic air passenger transportation Domestic air passenger transportation Domestic air passenger transportation ad freight transportation Railroad freight transportation Railroad freight transportation Less-than-truckload freight Door-to-door parcel delivery Drops off deliveries in postboxes Truckload freight transportation freight transportation Cocan tamp steamers Ocean tamp steamers Ocean tamers I and inland water freighters (except RORO ships) Coastal and inland water tames artering services	2.0 1.2 7.6 0.4 0.4 5.3 0.9 1.8 2.6 8.4 8.4 72.3 0.9 0.9 0.9 0.9 71.4 13.8 10.0 2.5 34.1 11.0 47.9 22.3 2.7 11.2 8.4 5.2 1.2 8.4 1.4 5.2 1.2 8.4 1.4 1.5 8.4 1.5 1.5 1.5 1.5 1.5 1.5 1.5 1.5	2 1 7 5 5 9 9 9 9 65 0 0 0 0 0 0 0 0 0 0 0 0 0
	Overland R Marine f O C	Vater Interna d freigh coad f coasta	Chartered bus Hired car and taxi passenger transportation Coastal and inland water passenger transportation International air passenger transportation (Arrival region: North America) International air passenger transportation (Arrival region: North America) International air passenger transportation (Arrival region: Asia and Oceania) International air passenger transportation (Arrival region: Asia and Oceania) International air passenger transportation (Arrival region: Asia and Oceania) International air passenger transportation Domestic air passenger transportation Domestic air passenger transportation ght transportation ad freight transportation Railroad freight transportation Reailroad freight transportation reight transportation Less-than-truckload freight Door-to-door parcel delivery Drops off deliveries in postboxes Truckload freight Freight by special truck t transportation Cecan liners Ocean tamp steamers Ocean tamp steamers Ocean tankers 1 and inland water freight transportation RORO ships Coastal and inland water freighters (except RORO ships) Coastal and inland water freignes (motor vehicle carriers only) Coastal and inland water tankers	2.0 1.2 7.6 0.4 0.4 5.3 0.9 1.8 2.6 8.4 8.4 72.3 0.9 0.9 0.9 0.9 0.9 71.4 13.8 10.0 2.5 34.1 11.0 47.9 22.3 2.7 11.2 8.4 4.4 5.3 0.9 0.9 0.9 0.9 0.9 0.9 0.9 0.9	1 7 5 5 5 9 9 9 9 9 9 9 9 6 5 0 0 0 0 0 0 0 0 0 0 0 0 0 0 0 0 0 0

0100	p	Weig	ghts
	Subgroup	2005 base	2000 bas
	Item	2005 base	2000 04
Air f	reight transportation	5.1	
	International air freight transportation	4.6	
	International air freight transportation	4.6	
	Domestic air freight transportation	0.5	
	Domestic air freight transportation	0.5	
Ware	ehousing and other transportation services	30.8	3
	Warehousing and storage	11.9	
	Ordinary warehousing and storage	9.5	
	Refrigerated warehousing and storage	2.4	
	Packing for freight	7.2	
	Packing for freight	7.2	
	Toll roads	11.7	
	National expressways	7.8	
	Urban expressways	2.3	
	Other toll roads	1.6	
Posta	al services	10.4	
	Postal services	10.4	
	Letters	5.5	
	Postal cards	3.0	
	Special mail services	1.3	
	International mail services	0.6	
aformation	and communications	216.5	18
	munications services	61.2	10
Com	Fixed telecommunications services	31.3	4
	Fixed telephone services	19.2	
	Leased circuit services	3.6	
	Internet connection services	5.3	
	WAN (Wide Area Network) services	3.2	
	Mobile telecommunications services	24.2	2
	Cellular phone services and PHS services	24.2	2
	Access charges	5.7	
	Access charges	5.7	
Broa	dcasting services	2.9	
	Broadcasting services	2.9	
	Public broadcasting	0.8	
	Private broadcasting	1.0	
	Cable broadcasting	1.1	
Infor	mation services	129.3	10
	Software development	68.6	(
	Custom software	62.3	4
	Prepackaged software	6.3	
	Other information services	60.7	4
	Data processing services	31.2	2
	System management and operation services	22.4	1
	Database provision services	4.2	
	Market research and public opinion polling	2.9	
Inter	net based services	6.7	
	Internet based services	6.7	
1	Internet based services		
		67	
New		6.7	
New	spapers and publishing	16.4	
New	spapers and publishing Newspapers	16.4 4.4	
New	spapers and publishing Newspapers Newspapers	16.4 4.4 4.4	
New	spapers and publishing Newspapers Newspapers Publishing	16.4 4.4 4.4 12.0	
New	spapers and publishing Newspapers Newspapers Publishing Book publishing	16.4 4.4 4.4 12.0 6.7	
New	spapers and publishing Newspapers Newspapers Publishing Book publishing Monthly magazine publishing	16.4 4.4 4.4 12.0 6.7 4.1	
	spapers and publishing Newspapers Newspapers Publishing Book publishing Monthly magazine publishing Weekly magazine publishing	16.4 4.4 12.0 6.7 4.1 1.2	
advertising	spapers and publishing Newspapers Newspapers Publishing Book publishing Monthly magazine publishing Weekly magazine publishing services	16.4 4.4 12.0 6.7 4.1 1.2 68.5	
advertising	spapers and publishing Newspapers Newspapers Publishing Book publishing Monthly magazine publishing Weekly magazine publishing services	16.4 4.4 12.0 6.7 4.1 1.2 68.5 68.5 68.5	
advertising	spapers and publishing Newspapers Newspapers Publishing Book publishing Monthly magazine publishing Weekly magazine publishing services ertising services Advertising services by four representative media	16.4 4.4 12.0 6.7 4.1 1.2 68.5 68.5 68.5 45.2	
advertising	spapers and publishing Newspapers Newspapers Publishing Book publishing Monthly magazine publishing Weekly magazine publishing services rtising services Advertising services by four representative media Newspaper advertising	16.4 4.4 12.0 6.7 4.1 1.2 68.5 68.5 68.5 45.2 13.0	
advertising	spapers and publishing Newspapers Newspapers Publishing Book publishing Monthly magazine publishing Weekly magazine publishing services Advertising services by four representative media Newspaper advertising Magazine advertising	16.4 4.4 12.0 6.7 4.1 1.2 68.5 68.5 68.5 45.2	
advertising	spapers and publishing Newspapers Newspapers Publishing Book publishing Monthly magazine publishing Weekly magazine publishing services rtising services Advertising services by four representative media Newspaper advertising	16.4 4.4 12.0 6.7 4.1 1.2 68.5 68.5 68.5 45.2 13.0	
advertising	spapers and publishing Newspapers Newspapers Publishing Book publishing Monthly magazine publishing Weekly magazine publishing services Advertising services by four representative media Newspaper advertising Magazine advertising	16.4 4.4 12.0 6.7 4.1 1.2 68.5 68.5 68.5 45.2 13.0 7.0	
advertising	spapers and publishing Newspapers Newspapers Publishing Book publishing Monthly magazine publishing Weekly magazine publishing services ertising services Advertising services by four representative media Newspaper advertising Magazine advertising Television commercials	16.4 4.4 12.0 6.7 4.1 1.2 68.5 68.5 68.5 45.2 13.0 7.0 23.4	
advertising	spapers and publishing Newspapers Newspapers Publishing Book publishing Monthly magazine publishing Weekly magazine publishing Services ertising services Advertising services by four representative media Newspaper advertising Magazine advertising Television commercials Radio commercials Other advertising services	16.4 4.4 4.4 12.0 6.7 4.1 1.2 68.5 68.5 45.2 13.0 7.0 23.4 1.8 23.3	
advertising	spapers and publishing Newspapers Newspapers Publishing Book publishing Monthly magazine publishing Weekly magazine publishing Services ertising services Advertising services by four representative media Newspaper advertising Magazine advertising Television commercials Radio commercials Other advertising services Outdoor advertising	16.4 4.4 4.4 12.0 6.7 4.1 1.2 68.5 68.5 13.0 7.0 23.4 1.8 23.3 1.0	
advertising	spapers and publishing Newspapers Newspapers Publishing Book publishing Monthly magazine publishing Weekly magazine publishing services errising services by four representative media Newspaper advertising Magazine advertising Television commercials Radio commercials Other advertising services Outdoor advertising Advertising in traffic facilities	16.4 4.4 4.4 12.0 6.7 4.1 1.2 68.5 68.5 45.2 13.0 7.0 23.4 1.8 23.3 1.0 4.3	
advertising	spapers and publishing Newspapers Newspapers Publishing Book publishing Monthly magazine publishing Weekly magazine publishing services errtising services by four representative media Newspaper advertising Magazine advertising Television commercials Radio commercials Other advertising services Outdoor advertising Advertising in traffic facilities Leaflet advertising	16.4 4.4 4.4 12.0 6.7 4.1 1.2 68.5 68.5 45.2 13.0 7.0 23.4 1.8 23.3 1.00 4.3 6.3	
advertising	spapers and publishing Newspapers Newspapers Publishing Book publishing Monthly magazine publishing Weekly magazine publishing services errising services by four representative media Newspaper advertising Magazine advertising Television commercials Radio commercials Other advertising services Outdoor advertising Advertising in traffic facilities	16.4 4.4 4.4 12.0 6.7 4.1 1.2 68.5 68.5 45.2 13.0 7.0 23.4 1.8 23.3 1.0 4.3	

Major group Group		Wei	ghts
Subg	*	2005 base	2000 t
	Item		
Leasing and rental Leasing and	rantal	84.6 84.6	
Leasing and		69.5	
Louis	Industrial machinery leasing	10.1	
	Leasing of machinery and equipment for metalworking	2.6	
	Medical equipment leasing	3.3	
	Leasing of machinery and equipment for commercial and other services	10.7	
	Communications equipment leasing	5.8	
	Leasing of machinery for civil engineering and construction	1.9	
	Leasing of computer and related equipment	21.9	
	Office equipment leasing Transportation equipment leasing	5.4	
Renta		15.1	
rtonia	Construction machinery and equipment rental	4.2	
	Temporary material rental	3.1	
	Computer rental	2.4	
	Motor vehicle rental	2.7	
	Event equipment rental	2.7	
Other services		294.9	
	waste disposal	25.4	
Sewa	ge disposal	6.6	
XX7	Sewage disposal	6.6	
Wast	e disposal Domestic waste disposal	18.8	
	Industrial waste disposal	6.8 12.0	
Motor vehic	le & machinery repair and maintenance	72.2	
	r vehicle repair and maintenance	26.6	
	Periodic and regular motor vehicle inspection & general maintenance	21.0	
	Motor vehicle maintenance (accident repair)	5.6	
Mach	inery repair and maintenance	45.6	
	Electric & electronic product repair and maintenance	17.5	
	Machinery repair and maintenance (except Electric & electronic products)	28.1	
Professional	and accounting services	73.3 25.9	
Lega	Attorney services	4.6	
	Patent attorney services	2.9	
	Judicial scrivener services	1.2	
	Certified public accountant services	5.1	
	Licensed tax accountant services	12.1	
Civil	engineering and architectural services	42.2	
	Architectural design services	17.8	
	Civil engineering design services	13.6	
	Surface surveying	7.9	
Othe	Subsurface surveying professional services	5.2	
oule	Certified social insurance and labor specialist services	2.1	
	Certified real estate evaluation services	0.8	
	Certified administrative procedures specialist services	1.2	
	Certified real estate assessor services for registration	1.1	
	es not included elsewhere	124.0	
Train	ing and development services	3.4	
	Employee training and development services	3.4	
Build	ing maintenance Building cleaning services	30.6	
	Building cleaning services Facility management services	21.7 5.6	
	Sanitation services	3.3	
Tem	porry employment agency services	28.0	
	Clerical support supply services	14.5	
	Help supply services (except Clerical support)	13.5	
Secu	ity services	14.0	
	Security services (except Alarm monitoring services)	10.3	
	Alarm monitoring services	3.7	
Plant	engineering	19.7	
T_1	Plant engineering	19.7	
Teler	narketing Telemarketing	2.8	
Hote	5	2.8	
note	Hotels	17.7	
Laun	dry services	7.8	
	Ordinary laundry services	2.4	
- I I	Linen supply	5.4	

[Reference] Contract currency basis

Major		Weights			
	Group		Weights		
	Subgroup		2000 base		
	Item	2005 base	2000 base		
Transp	ortation	210.3	207.5		
	Marine freight transportation	47.9	44.4		
	Ocean freight transportation	22.3	20.7		
	Ocean liners	2.7	2.4		
	Ocean tramp steamers	11.2	12.0		
	Ocean tankers	8.4	6.3		
	Ship chartering services	9.4	7.2		
	Oceangoing ship chartering services	9.4	7.2		
	Air freight transportation	5.1	4.7		
	International air freight transportation	4.6	4.0		
	International air freight transportation	4.6	4.0		

[Reference] All items (excluding International transportation)

Item	Weights	
nem	2005 base	
All items (excluding International transportation)	957.8	
Transportation (excluding International transportation)	168.1	
International transportation	42.2	

2. Reference index

Item used for calculating the basic grouping index

Item		
Leasing	Lease rate	

Export Corporate Services Price Index

Item	
Export freight transportation (Yen basis)	Ocean freight transportation (Yen basis)
	International air freight transportation (Yen basis)
Export freight transportation (Contract currency basis)	Ocean freight transportation (Contract currency basis)

Corporate Services Price Index excluding Consumption Tax

The structure, classification and weights are identical to those of the Basic grouping index.

Number of Sample prices by Pricing methods

Major group			Actual transaction			Pricing based o	on working time	
Group	Subgroup	Total	price&	Unit value	Percentage fee	Averaged	Others	Model pricing
Fotal	Subgroup	2 126	List price	709	210	Averaged 91	144	272
r	noo indox	3,426	2,000		210	91	144	
Total including Refere	nce index	3,463	2,021	725				272
Finance and insurance		317	149	34	117	0	0	17
Financial services		240	136	34	70	0	0	0
Insurance services		77 499	13	0	47	0	0	17
	eal estate services		166	333	0	0	0	0
Real estate rental	Office space rental	289	15	274	0	0	0	0
	Other space rental	210	151	59	0	0	0	0
Fransportation		794	618	54	0	0	0	122
Passenger transportation	on Railroad passenger transportation	59	59	0	0	0	0	0
	Road passenger transportation	56	27	11	0	0	0	18
	Water passenger transportation	11	11	0	0	0	0	0
	International air passenger transportation	62	0	0	0	0	0	62
	Domestic air passenger transportation	12	0	0	0	0	0	12
Overland freight transp	portation	205	198	7	0	0	0	0
Marine freight	Ocean freight transportation	66	59	1	0	0	0	6
transportation	Coastal and inland water freight transportation	73	70	3	0	0	0	0
	Ship chartering services	42	34	8	0	0	0	0
	Marine cargo handling	35	35	0	0	0	0	0
Air freight transportati		32	8	24	0	0	0	0
Warehousing and othe		65	65	0	0	0	0	0
transportation services		37	37	0	0	0	0	0
	Toll roads	24	0	0	0	0	0	24
Postal services	Ton Towas	15	15	0	0	0	0	0
Information and communi	ications	372	256	7	4	42	38	25
	es Fixed telecommunications	55	35	5	0	42	0	15
Communications service								
	Mobile telecommunications	10	0	0	0	0	0	10
	Access charges	15	15	0	0	0	0	0
Broadcasting services		12	12	0	0	0	0	0
Information services	Software development	85	15	0	0	41	29	0
	Other information services	107	95	2	0	1	9	0
Internet based services	1	21	17	0	4	0	0	0
Newspapers and	Newspapers	17	17	0	0	0	0	0
publishing	Publishing	50	50	0	0	0	0	0
Advertising services		277	169	108	0	0	0	0
Advertising services Advertising services by four representative media Other advertising services	110	18	92	0	0	0	0	
	Other advertising services	167	151	16	0	0	0	0
easing and rental		184	56	39	89	0	0	0
Leasing and rental	Leasing	97	5	7	85	0	0	0
	Rental	87	51	32	4	0	0	0
Other services		983	586	134	0	49	106	108
Sewage and	Sewage disposal	21	21	0	0	0	0	0
waste disposal	Waste disposal	88	88	0	0	0	0	0
Motor vehicle & machiner	-	64	32	0	0	0	16	16
repair and maintenance		92	52	1	0	0	26	13
Professional services	Legal and accounting services	163	110	2	0	28	23	0
i foressional services	Civil engineering and architectural services	105	32	11	0	13	0	50
	Other professional services	85	65	0	0	0	0	20
Other services not	-	25	25	0	0	0	0	0
included elsewhere	Training and development services			0	0	0	0	0
Included elsewhere	Building maintenance	82	82					
	Temporary employment agency services	90	0	90	0	0	0	0
	Security services	49	21	0	0	8	20	0
	Plant engineering	12	0	0	0	0	3	9
	Telemarketing	21	3	0	0	0	18	0
	Hotels	36	6	30	0	0	0	0
	Laundry services	49	49	0	0	0	0	0
Reference index: Export 6	Corporate Services Price Index	37	21	16	0	0	0	0
	Export freight transportation	37	21	16	0	0	0	0