<u>Senior Loan Officer Opinion Survey on Bank Lending Practices</u> <u>at Large Japanese Banks (July 2007)</u>

Demand for Loans (Questions 1-6)

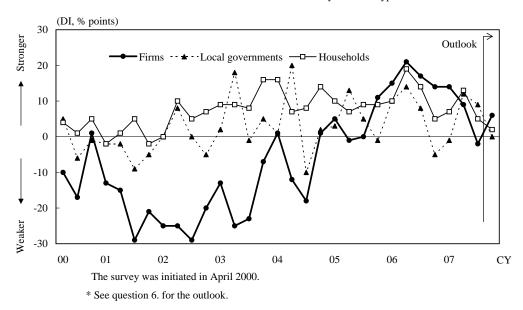
1. How has demand for loans from borrowers (firms, local governments, and households) changed over the past three months (apart from normal seasonal fluctuations)?

	DI for demand for loans(% point)	(April 2007)
Firms	-2	9
Local governments	9	12
Households	5	13

Number of respondents selecting each option (percentage of respondents selecting each option)					Total	
Substantially stronger						
1	3	39	7	0	50	
(2%)	(6%)	(78%)	(14%)	(0%)	50	
5	5	34	6	0	50	
(10%)	(10%)	(68%)	(12%)	(0%)	50	
1	4	43	1	0	49	
(2%)	(8%)	(88%)	(2%)	(0%)	49	

* DI for demand for loans

= (percentage of respondents selecting "substantially stronger" + percentage of respondents selecting "moderately stronger" \times 0.5) -(percentage of respondents selecting "substantially weaker" + percentage of respondents selecting "moderately weaker" \times 0.5) (same for question 2 and 4)



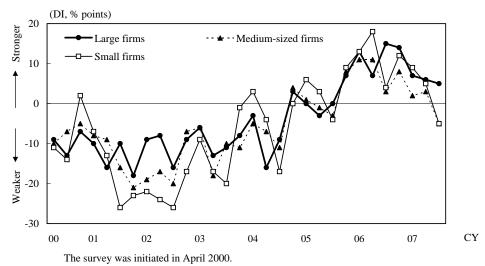
Demand for loans from borrowers: classified by borrower type

2. How has demand for loans from firms changed over the past three months? Please give a breakdown by industry and firm size.

All industries	DI for demand for loans(% point)	(April 2007)
Large firms	5	6
Medium-sized firms	-5	3
Small firms	-5	5

Total	Number of respondents selecting each option (percentage of respondents selecting each option)					
	Substantially strongerModerately strongerAbout the sameModerately 					
40	0	3	38	8	0	
49	(0%)	(6%)	(78%)	(16%)	(0%)	
50	0	6	43	1	0	
50	(0%)	(12%)	(86%)	(2%)	(0%)	
50	1	7	39	2	1	
50	(2%)	(14%)	(78%)	(4%)	(2%)	

Demand for loans from firms: classified by firm size



Manufacturing	DI for demand for loans(% point)	(April 2007)
Large firms	2	0
Medium-sized firms	4	1
Small firms	-4	3

Nonmanufacturing	DI for demand for loans(% point)	(April 2007)
Large firms	6	7
Medium-sized firms	-5	2
Small firms	-5	4

Number of respondents selecting each option (percentage of respondents selecting each option)					Total
Substantially stronger	Moderately stronger	About the same	Moderately weaker	Substantially weaker	Total
0	7	38	3	1	40
(0%)	(14%)	(78%)	(6%)	(2%)	49
1	7	37	5	0	50
(2%)	(14%)	(74%)	(10%)	(0%)	50
0	3	41	5	1	50
(0%)	(6%)	(82%)	(10%)	(2%)	50

(p	Total				
Substantially stronger	Totai				
2	6	37	4	0	49
(4%)	(12%)	(76%)	(8%)	(0%)	49
0	0	46	3	1	50
(0%)	(0%)	(92%)	(6%)	(2%)	50
1	3	37	8	1	50
(2%)	(6%)	(74%)	(16%)	(2%)	50

Of which:

Construction and real estate	DI for demand for loans(% point)	(April 2007)
Large firms	0	12
Medium-sized firms	-8	9
Small firms	-8	15

Finance and insurance	DI for demand for loans(% point)	(April 2007)
Large firms	9	-3
Medium-sized firms	-2	-2
Small firms	-7	-7

Other nonmanufacturing	DI for demand for loans(% point)	(April 2007)
Large firms	3	9
Medium-sized firms	-4	-1
Small firms	-9	-5

(p	Total				
Substantially stronger	Moderately stronger	About the same	Moderately weaker	Substantially weaker	Totai
2	5	35	5	2	49
(4%)	(10%)	(71%)	(10%)	(4%)	49
1	4	36	4	5	50
(2%)	(8%)	(72%)	(8%)	(10%)	50
0	6	32	10	2	50
(0%)	(12%)	(64%)	(20%)	(4%)	50

(p	Trad				
Substantially stronger	Total				
3	6	37	3	0	40
(6%)	(12%)	(76%)	(6%)	(0%)	49
0	1	46	1	1	40
(0%)	(2%)	(94%)	(2%)	(2%)	49
0	3	36	10	0	49
(0%)	(6%)	(74%)	(20%)	(0%)	49

Number of respondents selecting each option (percentage of respondents selecting each option)					Tetal
Substantially stronger	Total				
1	4	41	3	0	10
(2%)	(8%)	(84%)	(6%)	(0%)	49
0	0	47	2	1	50
(0%)	(0%)	(94%)	(4%)	(2%)	50
1	1	38	8	2	50
(2%)	(2%)	(76%)	(16%)	(4%)	50

3.a. If demand for loans from firms has increased at your bank (that is, the answer to question 2, "All industries" is either "Substantially stronger" or "Moderately stronger"), to what factors do you attribute this increase? (Please rate each possible reason using the following scale: 3=important, 2=somewhat important, 1=not important.)

	Large firms	Medium- sized firms	Small firms
	Average	Average	Average
(1) Customers' sales increased	2.00	3.00	2.33
(2) Customers' fixed investment increased	1.75	3.00	1.67
(3) Customers' funding from other sources became difficult to obtain	1.00	1.00	1.00
(4) Customers' internally-generated funds decreased	1.25	1.00	1.33
(5) Customers' borrowing shifted from other sources to your bank	1.00	1.00	1.33
(6) Decline in interest rates	1.13	2.00	1.00
(7) Other factors	1.25	1.00	1.33
Number of banks responding	8	1	3

* Average is calculated by multiplying the share of respondents selecting each option by the scale of each option, then adding up the result (same for question 3b, 5a and 5b)

3.b. If demand for loans from firms has decreased at your bank (that is, the answer to question 2, "All industries" is either "Substantially weaker" or "Moderately weaker"), to what factors do you attribute this decrease? (Please rate each possible reason using the following scale: 3=important, 2=somewhat important, 1=not important.)

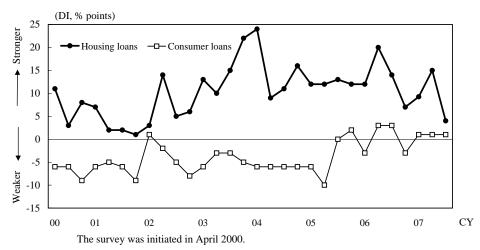
	Large firms	Medium- sized firms	Small firms
	Average	Average	Average
(1) Customers' sales decreased	1.33	1.33	1.25
(2) Customers' fixed investment decreased	1.67	1.67	1.13
(3) Customers' funding from other sources became easy to obtain	2.00	2.00	1.63
(4) Customers' internally-generated funds increased	1.67	1.50	1.50
(5) Customers' borrowing shifted from your bank to other sources	1.67	1.33	1.38
(6) Rise in interest rates	1.67	1.83	1.63
(7) Other factors	1.00	1.00	1.25
Number of banks responding	3	6	8

4. How has demand from households for housing and consumer loans changed?

	DI for demand for loans(% point)	(April 2007)
Housing loans	4	15
Consumer loans	1	1

Number of respondents selecting each option (percentage of respondents selecting each option)					Tetal
Substantially stronger	Total				
1	6	38	4	0	49
(2%)	(12%)	(78%)	(8%)	(0%)	49
1	2	42	3	0	48
(2%)	(4%)	(88%)	(6%)	(0%)	40

Demand for loans from households: classified by type of loan



5.a. If demand for loans from households has increased at your bank (that is, the answer to question 4 is either "Substantially stronger" or "Moderately stronger"), to what factors do you attribute this increase? (Please rate each possible reason using the following scale: 3=important, 2=somewhat important, 1=not important.)

	Housing loans	Consumer loans
	Average	Average
(1) Increase in housing investment	2.29	2.00
(2) Increase in household consumption	1.29	2.33
(3) Decrease in income	1.00	1.00
(4) Decline in interest rates	1.00	1.00
(5) Other factors	1.29	1.33
Number of banks responding	7	3

5.b. If demand for loans from households has decreased at your bank (that is, the answer to question 4 is either "Substantially weaker" or "Moderately weaker"), to what factors do you attribute this decrease? (Please rate each possible reason using the following scale: 3=important, 2=somewhat important, 1=not important.)

	Housing loans	Consumer loans
	Average	Average
(1) Decrease in housing investment	2.75	1.00
(2) Decrease in household consumption	1.50	2.33
(3) Increase in income	1.00	1.33
(4) Rise in interest rates	1.50	1.33
(5) Other factors	1.00	1.00
Number of banks responding	4	3

6. How are demand for loans from borrowers (firms, local governments, and households) likely to change over the next three months (apart from normal seasonal fluctuations)?

	DI for demand for loans(% point)	(April 2007)
Firms	6	7
Local governments	0	0
Households	2	4

(p	Total					
Increase substantially						
0	6	44	0	0	50	
(0%)	(12%)	(88%)	(0%)	(0%)	50	
0	1	48	1	0	50	
(0%)	(2%)	(96%)	(2%)	(0%)	30	
0	0 3 45 1 0					
(0%)	(6%)	(92%)	(2%)	(0%)	49	

* DI for demand for loans

= (percentage of respondents selecting "increase substantially" + percentage of respondents selecting "increase somewhat" \times 0.5) -(percentage of respondents

selecting "decrease substantially" + percentage of respondents selecting "decrease somewhat" $\times\,0.5$)

Lending Policies (Questions 7-13)

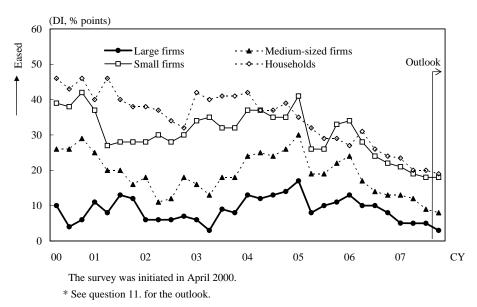
7. Over the past three months, how have your bank's credit standards for approving applications from firms and households changed?

	DI for credit standards(% point)	(April 2007)
Large firms	5	5
Medium-sized firms	9	12
Small firms	18	19
Households	20	20

Number of respondents selecting each option (percentage of respondents selecting each option)					E . 1	
Eased considerably	Total					
0	5	44	0	0	40	
(0%)	(10%)	(90%)	(0%)	(0%)	49	
1	7	42	0	0	50	
(2%)	(14%)	(84%)	(0%)	(0%)	50	
4	11	34	1	0	50	
(8%)	(22%)	(68%)	(2%)	(0%)	50	
4	12	33	0	0	49	
(8%)	(25%)	(67%)	(0%)	(0%)	49	

* DI for credit standards

= (percentage of respondents selecting "eased considerably" + percentage of respondents selecting "eased somewhat" \times 0.5) -(percentage of respondents selecting "tightened considerably" + percentage of respondents selecting "tightened somewhat" \times 0.5)



Credit standards for approving applications for loan: classified by firms and households

8.a. If your bank has eased its credit standards for loans to firms over the past three months (as described in questions 7), what were the important factors that led to the change? (Please rate each possible reason using the following scale: 3=important, 2=somewhat important, 1=not important.)

	Large firms	Medium- sized firms	Small firms
	Average	Average	Average
(1) An improvement in your bank's asset portfolio	1.80	1.88	1.53
(2) A more favorable or less uncertain economic outlook	2.40	2.13	1.73
(3) An improvement in industry- or firm-specific problems	1.80	1.75	1.53
(4) More aggressive competition from other banks	2.00	2.38	2.33
(5) More aggressive competition from non-banks	1.20	1.25	1.27
(6) More aggressive competition from capital markets	1.40	1.25	1.13
(7) An increased tolerance for risk	1.80	1.38	1.27
(8) Others	1.00	1.00	1.00
Number of banks responding	5	8	15

* Average is calculated by multiplying the share of respondents selecting each option by the scale of each option, then adding up the result (same for question 8b)

8.b. If your bank has tightened its credit standards for loans to firms over the past three months

(as described in questions 7), what were the important factors that led to the change? (Please rate each possible reason

using the following scale: 3=important, 2=somewhat important, 1=not important.)

	Large firms	Medium- sized firms	Small firms
	Average	Average	Average
(1) An deterioration in your bank's asset portfolio	n.a.	n.a.	2.00
(2) A less favorable or more uncertain economic outlook	n.a.	n.a.	1.00
(3) A worsening of industry- or firm-specific problems	n.a.	n.a.	2.00
(4) Less aggressive competition from other banks	n.a.	n.a.	1.00
(5) Less aggressive competition from non-banks	n.a.	n.a.	1.00
(6) Less aggressive competition from capital markets	n.a.	n.a.	1.00
(7) A reduced tolerance for risk	n.a.	n.a.	1.00
(8) Others	n.a.	n.a.	1.00
Number of banks responding	0	0	1

9. Over the past three months, how have the terms and conditions of loans to firms changed?

	DI for terms and conditions of loans (% point)		
	Large firms	Medium- sized firms	Small firms
(1) Maximum size of credit lines	2	4	3
(2) Spreads of loan rates over your bank's cost of funds (wider spreads = tightened, narrower spreads = eased)	2	1	0
(3) Premiums charged on riskier loans	0	1	0
(4) Collateralization requirements	0	0	1
Number of banks responding	49	50	50

* DI for terms and conditions of loans

= (percentage of respondents selecting "eased considerably" + percentage of respondents selecting "eased somewhat" \times 0.5) -(percentage of respondents selecting "tightened considerably" + percentage of respondents selecting "tightened somewhat" \times 0.5)

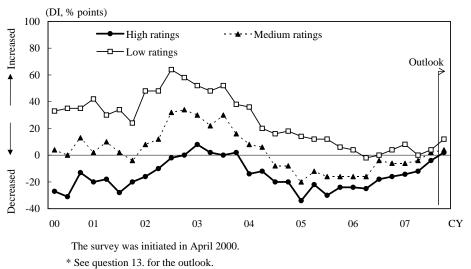
10. Over the past three months, how has your bank changed the spreads of loan rates over your bank's cost of funds?

For firms with	DI for spreads of loan rates(% point)	(April 2007)
High ratings	-4	-12
Medium ratings	2	-4
Low ratings	4	0

Number of respondents selecting each option (percentage of respondents selecting each option)			Total	
Increased	Remained basically unchanged	Decreased	Total	
2	43	4	49	
(4%)	(88%)	(8%)		
2	46	1	49	
(4%)	(94%)	(2%)	49	
3	45	1	49	
(6%)	(92%)	(2%)	49	

* DI for spreads of loan rates

= percentage of respondents selecting "increased" - percentage of respondents selecting "decreased"



Spreads of loan rates over reporting banks' cost of funds: classified by rating of borrower firm

11. Over the next three months, how are your bank's credit standards for firms and households likely to change?

	DI for credit standards(% point)	(April 2007)
Large firms	3	3
Medium-sized firms	8	8
Small firms	18	17
Households	19	20

Number of respondents selecting each option (percentage of respondents selecting each option)					Total	
Ease considerably	Ease somewhat	Remain basically unchanged	Tighten somewhat	Tighten considerably	Total	
0	3	46	0	0	40	
(0%)	(6%)	(94%)	(0%)	(0%)	49	
1	6	43	0	0	50	
(2%)	(12%)	(86%)	(0%)	(0%)		
4	10	36	0	0	50	
(8%)	(20%)	(72%)	(0%)	(0%)	50	
5	9	35	0	0	49	
(10%)	(18%)	(71%)	(0%)	(0%)	49	

* DI for credit standards

= (percentage of respondents selecting "ease considerably" + percentage of respondents selecting "ease somewhat" \times 0.5) -(percentage of respondents selecting "ease somewhat" \times 0.5).

"tighten considerably" + percentage of respondents selecting "tighten somewhat" $\times\,0.5$)

12. Over the next three months, how are your bank's terms and conditions of loans to firms likely to change?

	DI for terms and conditions of loans (% point)		
	Large firms	Medium- sized firms	Small firms
(1) Maximum size of credit lines	1	3	2
(2) Spreads of loan rates over your bank's cost of funds (wider spreads = tightened, narrower spreads = eased)	-2	-2	-2
(3) Premiums charged on riskier loans	1	1	1
(4) Collateralization requirements	0	1	2
Number of banks responding	49	50	50

* DI for terms and conditions of loans

= (percentage of respondents selecting "ease considerably" + percentage of respondents selecting "ease somewhat" \times 0.5) -(percentage of respondents selecting "tighten considerably" + percentage of respondents selecting "tighten somewhat" \times 0.5)

13. Over the next three months, how does your bank intend to change the spreads of loan rates?

For firms with	DI for spreads of loan rates(% point)	(April 2007)
High ratings	2	4
Medium ratings	4	6
Low ratings	12	12

Number of respondents selecting each option (percentage of respondents selecting each option)			Total	
Increase Remain the same Decrease			Total	
1	48	0	49	
(2%)	(98%)	(0%)	49	
2	47	0	49	
(4%)	(96%)	(0%)	49	
6	43	0	49	
(12%)	(88%)	(0%)	49	

* DI for spreads of loan rates

= percentage of respondents selecting "increase" - percentage of respondents selecting "decrease"

(Footnotes)

 The list of surveyed banks is revised as from April 2006. The aggregated loan amount of the fifty reporting banks accounts for approximately 74 percent of average amount of outstanding of the domestic loans of Japanese private banks (Domestically Licensed Banks and Shinkin Banks) in the year 2005. Domestically Licensed Banks conduct transactions with the Bank of Japan, and exclude the Resolution and Collection Corporation,

The Bridge Bank of Japan (dissolved on March 8, 2004) and The Second Bridge Bank of Japan.

2) Households do not include small firms owned and run by individuals.

3) Local governments include administrations of prefectures and cities, as well as their directly managed businesses such as

public transportation, water, electricity and gas utilities, hospitals, and others.

4) Definitions of firm size are as follows.

Large: Corporations with capital of Y1 billion and over with more than 300 regular employees (wholesaling and services firms capitalized at Y1 billion and over with more than 100 regular employees; and retailing, food and beverage services firms capitalized at Y1 billion and over with more than 50 regular employees).

Small: Corporations with capital of Y300 million or less or with 300 regular employees or fewer (wholesaling firms capitalized at Y100 million or less with 100 regular employees or fewer; retailing, food and beverage services and other services firms capitalized at Y50 million or less with 50 regular employees or fewer [100 or fewer for services firms]).

Medium-sized: Corporations which fall between the above two categories.

5) Rating in questions 10 and 13 refers to the banks' internal ratings. These are broad ratings as indicated below.

High: AAA-BBB for domestic ratings of long-term corporate bonds.

Medium: BB-B for domestic ratings of long-term corporate bonds.

Low: CCC or lower for domestic ratings of long-term corporate bonds.

For further information, please contact; Financial Data Center, Financial Systems and Bank Examination Department E-mail: post.bsd6@boj.or.jp