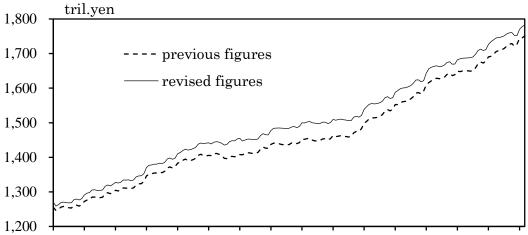
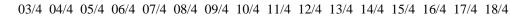
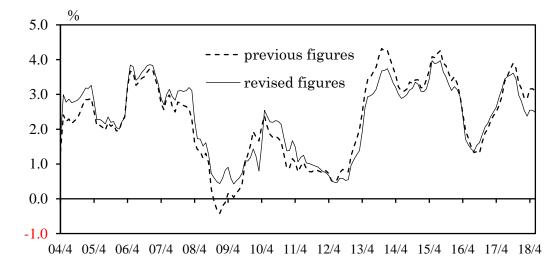
<u>Comparison between figures prior to and after the revision</u> <u>— L -- Broadly-defined Liquidity —</u>

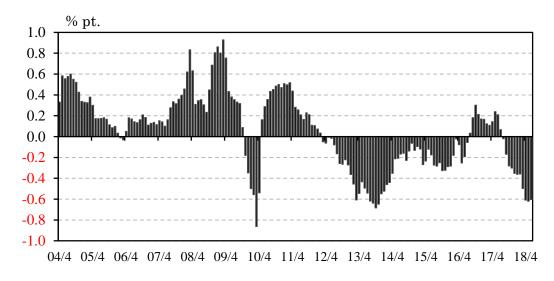
(1)Average amounts outstanding



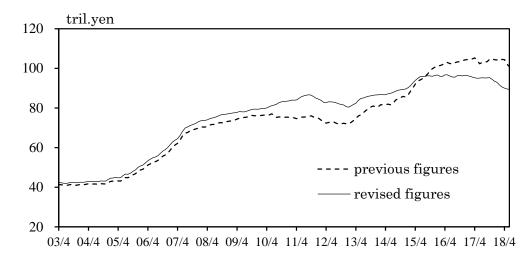


(2)Year-on-year percent changes

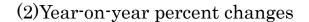


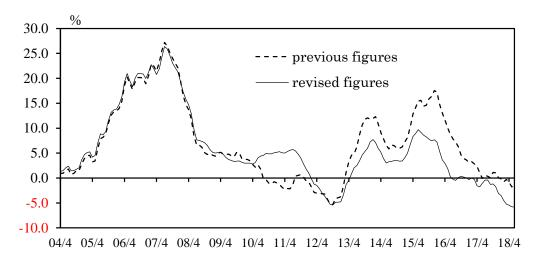


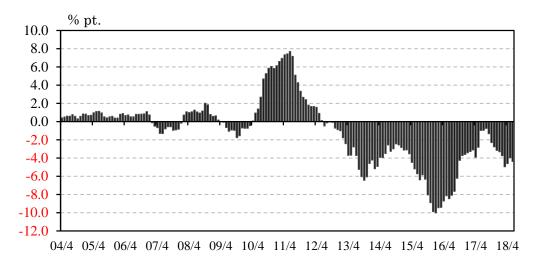
<u>Comparison between figures prior to and after the revision</u> <u>— Investment trusts —</u>



(1)Average amounts outstanding

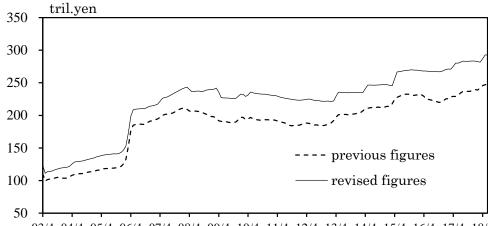






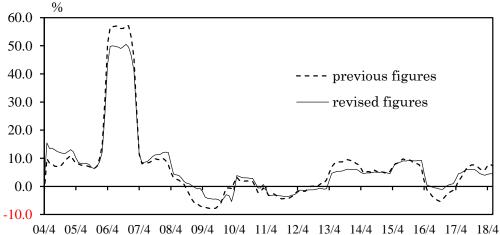
<u>Comparison between figures prior to and after the revision</u> <u>— Pecuniary trusts —</u>

(1)Average amounts outstanding

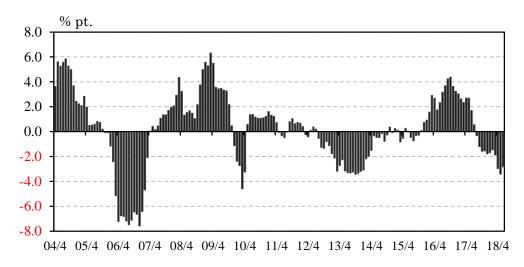


03/4 04/4 05/4 06/4 07/4 08/4 09/4 10/4 11/4 12/4 13/4 14/4 15/4 16/4 17/4 18/4

(2)Year-on-year percent changes

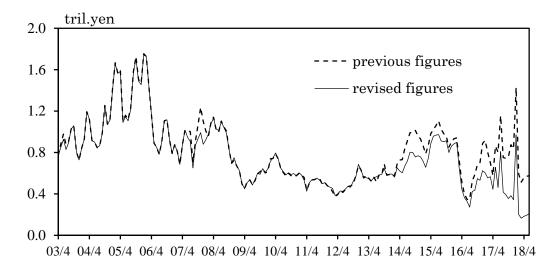


04/4 05/4 06/4 07/4 08/4 09/4 10/4 11/4 12/4 13/4 14/4 15/4 16/4 17/4 1



<u>Comparison between figures prior to and after the revision</u> <u>— CP issued by financial institutions</u> <u>—</u>

(1)Average amounts outstanding



(2)Year-on-year percent changes

