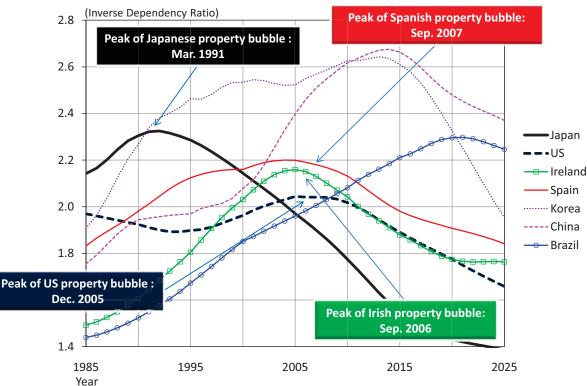


Figure 1 Demographic "Bonus" and Bubbles

Inverse Dependency Ratio: Ratio of Working-Age Population to the Rest. = How many people of working age have to provide for one dependent person?



Source: United Nations World Population Prospects; The 2010 Revision Population Database.

Figure 2 Revisions in the Japanese Total Fertility Rate Forecast

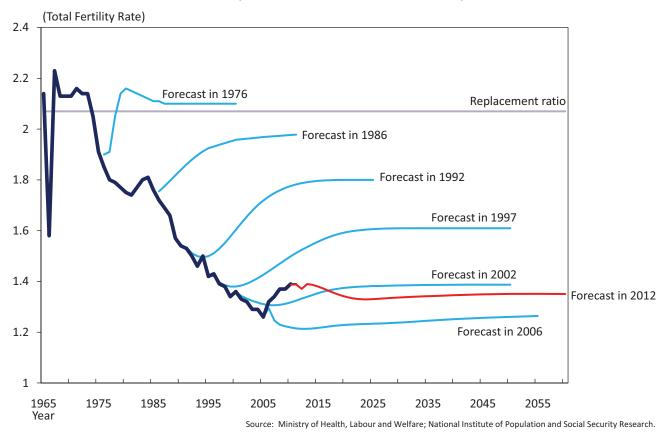
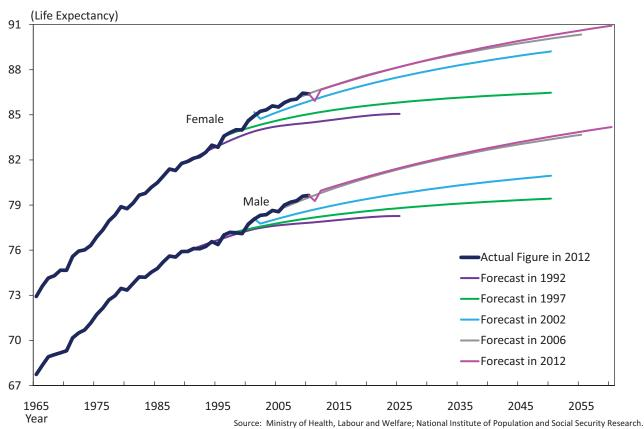


Figure 3 Revisions in the Japanese Life Expectancy Forecast





Source: Bank of Japan "A hundred year history of the Bank of Japan"

